

Full-Year 2023

2023 U.S. and Iowa Ag Exports

Below is summary export data obtained from WISERTrade on Iowa-focused protein and grain commodities. The report focuses on full-year 2023 trade data, including 2023 projected agriculture adjusted data by state-of-origin/source of commodity for those overseas trade markets from January-December 2023.

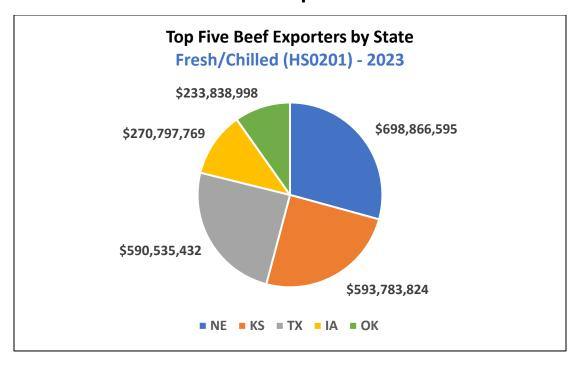
Highlights

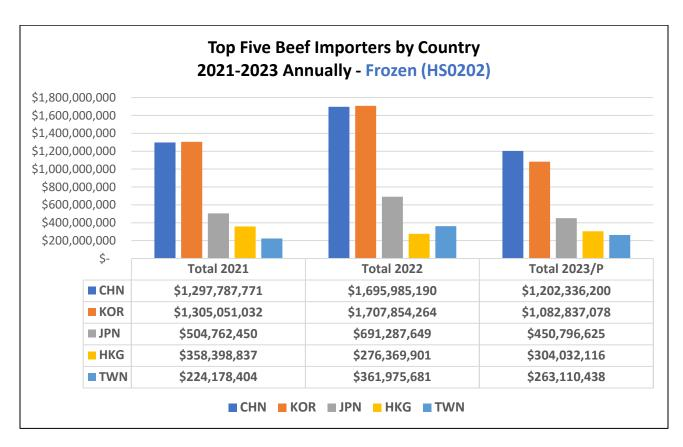
- Total U.S. and Iowa pork exports set records in 2023.
 - Led by 15% record growth in Mexico, U.S. pork exports for 2023 were \$6.0 billion, an 11% increase over 2022.
 - lowa led the U.S. export tally for pork with \$2.14 billion; Minnesota was second with \$712 million.
 - o Honduras, Guatemala, Colombia, Canada and Australia all saw double digit growth.
 - Mexico's all-time record for pork imports (\$1.9 billion) surpassed the prior largest record ever – Japan in 2014 – by \$145 million.
- Heavy downward pressure on corn continued to show the export slide throughout 2023:
 - U.S. corn exports recorded a total value of \$13.6 billion, which was \$5.3 billion short of 2022 exports. Yet, far ahead of 2020 (\$9.6 billion) and 2019 (\$8.0 billion).
 - China dramatically decreased imports of U.S. corn for 2023, down \$3.5 billion, for a total of \$1.6 billion. Two prior years of unprecedented record imports were 'reset.'
 - lowa corn exports reflected the declines, showing exports at \$2.4 billion compared to \$3.3 billion for 2022.
 - Of the top five importers of Iowa corn, Mexico and Colombia increased imports.
- Soybean exports saw building numbers in 2023 and finished the year ahead of 2021:
 - Total U.S. soybean exports for 2023 were \$28.0 billion, and lowa soybean exports were \$3.9 billion.
 - While lower than 2022 records of \$34.4 billion, 2023 remained above 2021 and well ahead of 10-year growth.
 - Mexico, Taiwan and Egypt showed significant declines from 2022. Conversely, interesting growth came from Germany and Italy.
- lowa solidifies its exports as the 4th largest exporting state for fresh and frozen beef:
 - While the frozen beef export market slid by about 28%, the fresh market remained on par/slightly ahead of 2022, exporting \$4.4 billion of product.
 - Mexico increased both fresh and frozen imports from the U.S. Conversely, China and Korea frozen imports dropped substantially in 2023.
- U.S. total liquid egg exports grew significantly in 2023, totaling \$110 million:
 - lowa is the 2nd top exporting state for liquid eggs, accounting for about 20% of the U.S. liquid egg exports in 2023.

Contact Brad Frisvold | Marketing Manager, Agriculture | brad.frisvold@iowaeda.com | 515.348.6241

International: +1.515.348.6200 Domestic: 1.800.245.4692

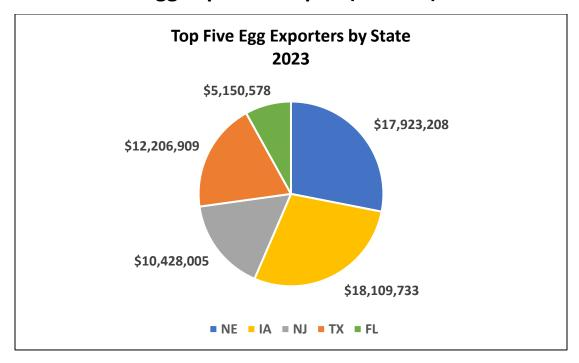
Beef Exports

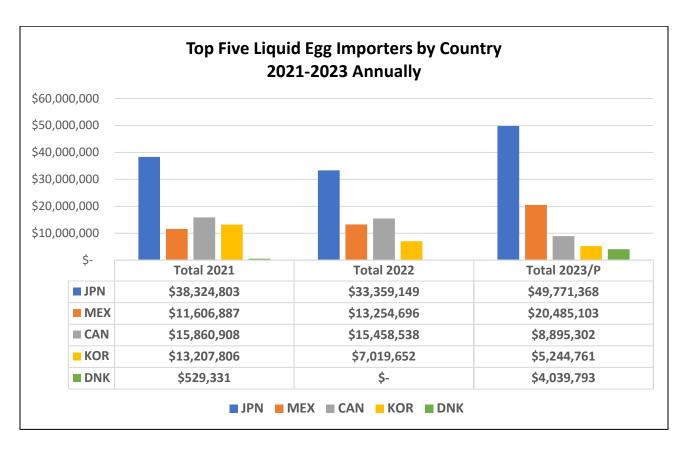




International: +1.515.348.6200 Domestic: 1.800.245.4692

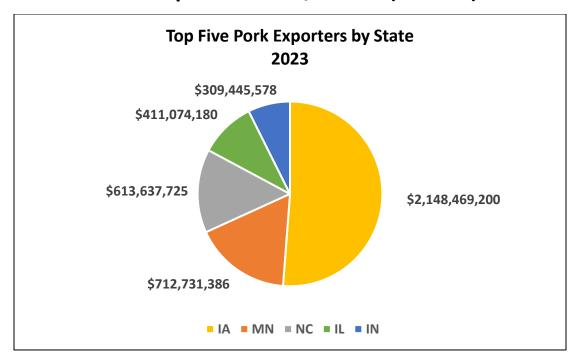
Egg Exports - Liquid (HS0408)

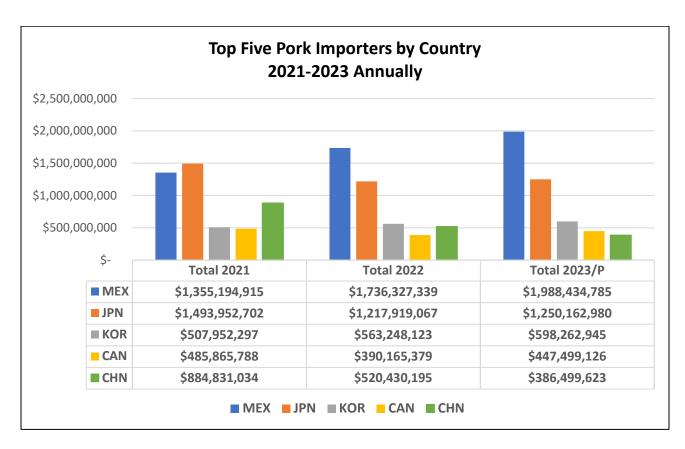




international@iowaeda.com

Pork Exports - Fresh/Chilled (HS0203)



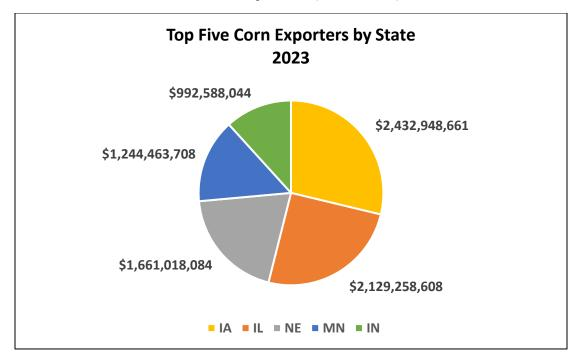


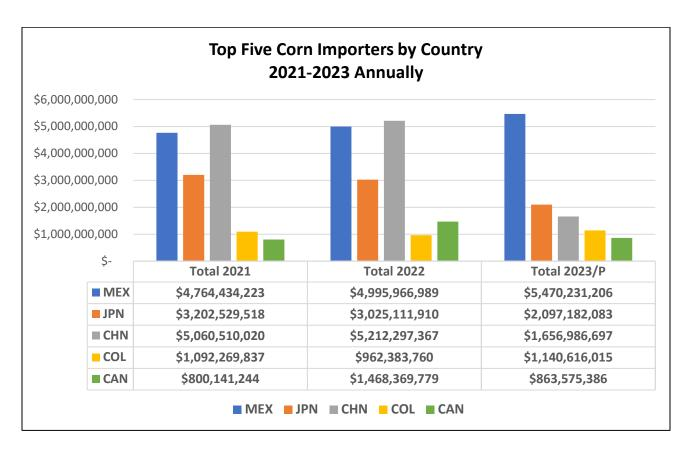
IOWA ECONOMIC DEVELOPMENT AUTHORITY INTERNATIONAL TRADE OFFICE

International: +1.515.348.6200 Domestic: 1.800.245.4692

international@iowaeda.com

Corn Exports (HS1005)

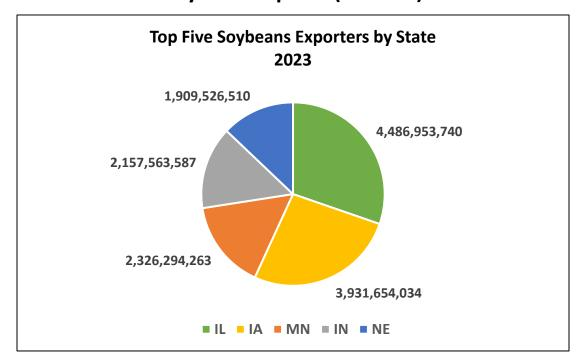


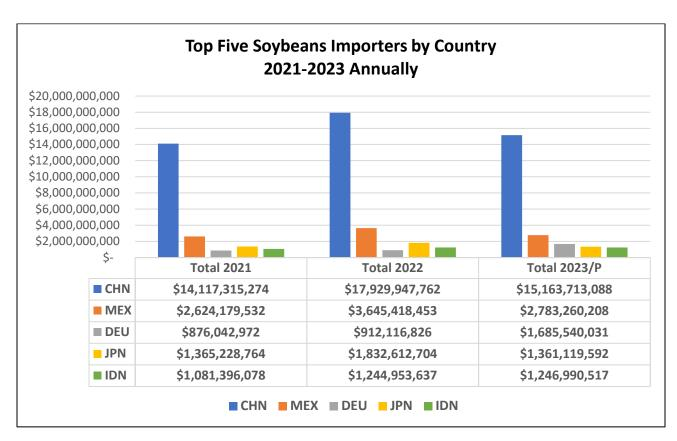


IOWA ECONOMIC DEVELOPMENT AUTHORITY INTERNATIONAL TRADE OFFICE

International: +1.515.348.6200 Domestic: +1.800.245.4692

Soybean Exports (HS1201)





International: +1.515.348.6200 Domestic: +1.800.245.4692

international@iowaeda.com